

#ClapForOurCarers

The **co-operative** bank for people with **purpose**

Responding to the COVID-19 challenge

Supporting our customers and colleagues through COVID-19

- 100% of branches and contact centres are open, adapting to serve customers safely
- c.15,000 payment holidays requested by mortgage customers
- c.2,000 payment holidays requested by credit cards and loans customers
- First to offer £500 interest free overdrafts, supporting over 350,000 customers
- >95% of non-customer facing colleagues working from home enabled by IT improvements delivered in 2019
- Well-being measures to support colleagues managing work and home life

Supporting small businesses as we build momentum in our SME franchise

- Coronavirus Business Interruption Loan Scheme (CBILS) overdrafts and loans launched for existing SME customers on 29 April
- Working to be able to offer Bounce Back Loans as soon as possible
- Temporary removal of fees and charges on SME lending facilities
- Partnership with Co-operatives UK to support co-operative businesses through the pandemic
- SME deposits increase 11 % year on year
- Attracting 16 % of customers via Incentivised Switching Service against plan of 6 %

Strong balance sheet improves resilience to COVID-19

- c.£12m financial impact of COVID-19 in 1Q20; underlying performance in line with expectations
- Low-risk lending; secured lending comprises 93% of customer assets (Core mortgages: 92%)
- Low levels of corporate exposure following sustained period of derisking
- CET1 ratio of 18.3 % against regulatory minimum of 10.9 %; Total capital ratio of 22.6 %
- Robust liquidity with LCR of 159%;
 TFSME initial allowance estimated to be £1.75bn

Delivering our plan commitments in a challenging macroeconomic environment

Actions taken to mitigate COVID-19 financial impacts

- Underlying loss of £14.3m aligns with expectations despite COVID-19 impact
- Mitigating cost actions implemented; significant focus to further reduce spend in 2020 to mitigate risks on operating income and impairments
- Outlook in 2020 and beyond is uncertain at this point; update to guidance to be provided in due course

Brand strength driving franchise growth

- Highest NPS score since 2013 at +30
- Proud winner of 'Changing lives in the Community' award (Card & payments awards)
- Franchise growth as core customer assets increase 2% funded through growth in retail franchise and SME deposits; positive deposit momentum continued in April
- SME deposit growth of 11 % YoY (over 20 % to April) as we acquire 16 % of ISS (target 6 %)

Delivering our Plan commitments

- Separation of IT systems complete with proven service stability
- Continued renewal of key supplier agreements driving operational benefits, flexibility and cost savings
- Business banking transformation strategy on track in line with BCR investment commitment
- Committed and fully prepared to issue MREL-qualifying debt when market conditions are supportive

Performance is in line with expectations despite c.£12m COVID-19 impact

£m	1Q 20	1Q 19	Change
Net interest income	64.8	87.7	(26%)
Other operating income	11.0	7.1	55%
Total income	75.8	94.8	(20%)
Operating expenditure	(87.2)	(98.9)	12%
Impairment	(2.9)	(1.0)	>(100%)
Underlying (loss)	(14.3)	(5.1)	>(100%)
Strategic change	(9.4)	(29.5)	68%
Non-operating (expense) / income	(3.3)	6.0	>(100%)
Loss before tax	(27.0)	(28.6)	6%
Ratios			
Customer NIM (bps) 1	144	199	(55)
Underlying cost:income ratio (%) ²	115	104	(11)
Cost of risk (bps) ³	2	1	(1)
CET1 ratio (%) ⁴	18.3	19.6	(1.3)

Total income reduces by 20% to £75.8m

- COVID-19 impacts include EIR adjustment due to lower base rate projections and treasury volatility; total c.£9m
- Other impacts include cost of Tier 2 debt issued in April 2019
- Other operating income improves from renewed partnership arrangements with our key suppliers

Operating expenditure reduces by 12% to £87.2m

 Benefits from cost saving initiatives and removal of reward-based pay in 2020; underlying cost:income ratio guidance unchanged as actions on spend to offset reduced income

Impairment of £2.9m relates primarily to one Legacy Corporate case unrelated to COVID-19. £0.3m impairment relating to COVID-19 reflects our low-risk, secured book and is aligned with regulatory guidance on taking a balanced, considered approach to 1Q ECL assessment

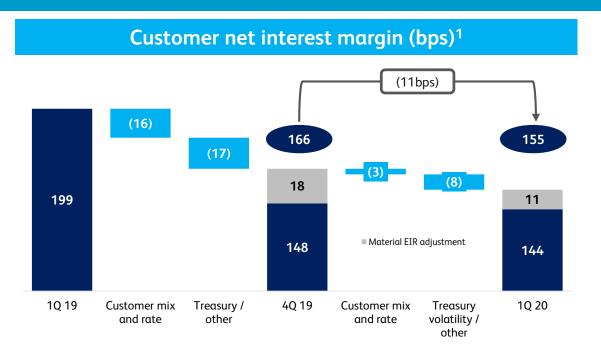
Loss before tax of £27.0m down 6%, as the impact of an increased underlying loss is offset by a reduction in strategic change spend

Non-operating expense driven by macroeconomic volatility in the valuation of the Bank's Visa Inc. shareholding

CET1 ratio down to 18.3%; down 1.3pp since FY19

- 1. Calculated as net interest income over average customer assets
- 2. Calculated as operating expenses over operating income
- Calculated as impairment charge over average customer assets
 CET1 ratio comparative shown as at FY 19

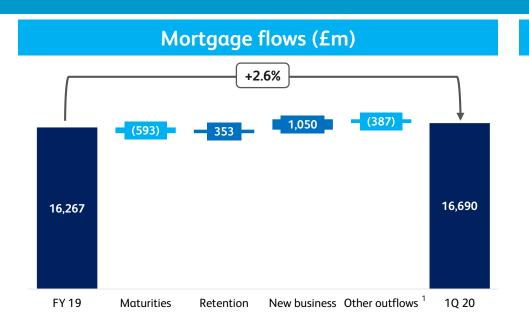
Underlying NIM reduces 11bps in the quarter; challenges in the remainder of the year due to COVID-19




- NIM has reduced throughout 2019 following Tier 2 issuance and sustained mortgage margin pressure
- EIR impacts due to customer behaviour (4Q19) and base rate change (1Q20)
- 1Q20 underlying margin primarily impacted by COVID-19 volatility in treasury and continued mortgage margin pressure
- Income expectations impacted by base rate reduction to 0.1 %, TFSME and reducing levels of new business

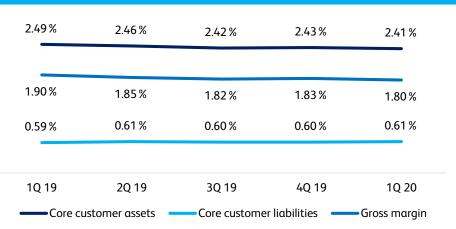
Income by segment					
£m	1Q 20	1Q 19	Change		
Retail	57.4	68.8	(17%)		
SME	9.9	9.8	1%		
Core customer interest income	67.3	78.6	(14%)		
Treasury	(1.8)	8.7	>(100%)		
Total core interest income	65.5	87.3	(25%)		
Legacy or unallocated	(0.7)	0.4	>(100%)		
Total net interest income	64.8	87.7	(26%)		
Retail	7.9	2.5	>100%		
SME	4.2	4.1	2%		
Core customer fee income	12.1	6.6	83%		
Treasury	(1.2)	(0.2)	>(100%)		
Total core other operating income	10.9	6.4	70%		
Legacy or unallocated	0.1	0.7	(86%)		
Total other operating income	11.0	7.1	55%		
Total core income	76.4	93.7	(18%)		
Total income	75.8	94.8	(20%)		

Mortgage growth funded by retail franchise and SME deposits





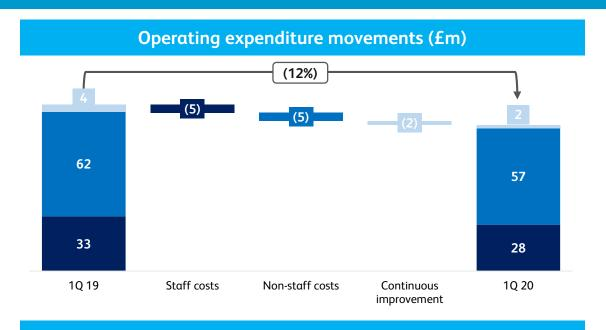
Gross customer deposit and lending rates ²



- 2.6 % growth in mortgages with new business of £1.1bn;
 volumes dropping in 2Q. Retention higher than expectations
- 1.0% increase in core customer deposits; growth in Retail franchise and SME deposits has offset targeted reduction in expensive term balances through repricing
- 2.9 % SME growth benefits from a higher than targeted share of Incentivised Switching Service customers
- Customer corridor reduces marginally; cost of funds stable at 61bps and will reduce in 2Q following base rate action

- 1. Other outflows include contractual repayments and fixed period redemptions
- 2. Calculated as annualised core customer income over the core customer average balances for the three-month period

Cost reductions driven by management action



Operating expenditure has reduced by £12m as a result of:

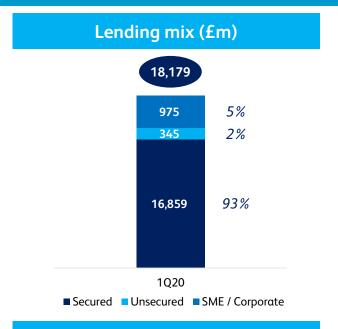
- Staff costs reduce due to removal of 2020 variable pay provisions to help mitigate COVID-19 impacts
- Non-staff costs lower due to benefits from strategic investment and other efficiencies
- Significant focus to further reduce spend in 2020 to mitigate risks on operating income and impairments



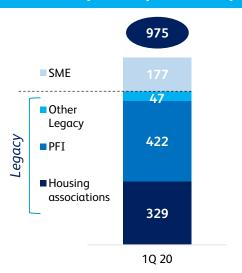
Strategic project costs reduce by 68% following conclusion of key strategic initiatives in 2019

- Spend in 2020 includes £4m of final Separation costs which will not continue after this quarter
- We have delayed some strategic initiatives for 2020 as we look to reduce expenditure in light on COVID-19

Measured ECL impact reflected in 1Q; further review to be completed in 2Q



SME / Corporate portfolio split (£m)



1Q ECL estimation aligns with regulatory guidance and has not yet applied portfolio PMAs or refreshed downside scenarios until more data is available to ensure ECL increases are reasonable. The Bank will continue to evolve its provisioning view for the COVID-19 pandemic across 2Q

Secured lending – increased defaults are unlikely to drive material credit losses due to relatively low LTV's on existing balances meaning that collateral would be sufficient to offset losses in most cases, assuming limited deterioration in HPI (see following slide)

- 93% of customer assets are secured; 92% core and 1% Optimum
- c.15,000 mortgage payment holiday requests received (c.10 % of book); of these requests 98 % are up to date with payments¹ at a blended LTV of 61 %

Unsecured lending – low balance levels mean that it is unlikely that material losses would be incurred unless there was a severe sustained economic downturn

• c.2,000 payment holiday requests received (c.0.5 % of the book); of these requests all credit card and unsecured loan customers are up to date with payments¹

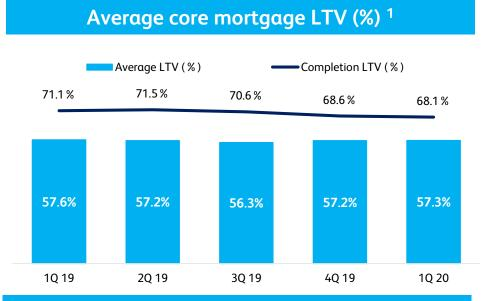
SME / Corporate

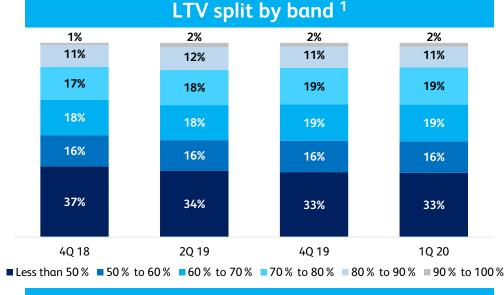
 Housing associations & PFI; (77% of total corporate lending) low risk, government backed with no expectations of increase in ECL


SME and other legacy corporate lending includes:

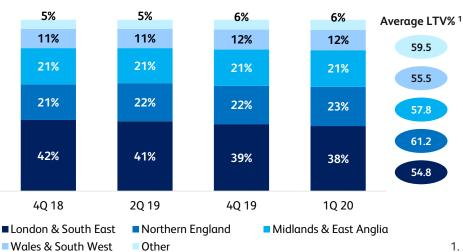
- CRE; 90 % of the c. £90m portfolio is below 50 % LTV, other 10 % has been reviewed in detail. Some exposures to higher risk COVID-19 segments but low LTV minimises risk
- Hospitality²; less than £20m drawn exposure; increased exposure due to lockdown
- Other sectors include Charities, Retail & Wholesale, Education and Care; c.£40m exposure
 - 1. As at end-February
 - 2. Hospitality sector includes hotels, food and leisure

Well diversified mortgage book with low levels of arrears

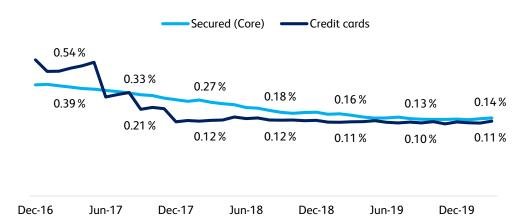






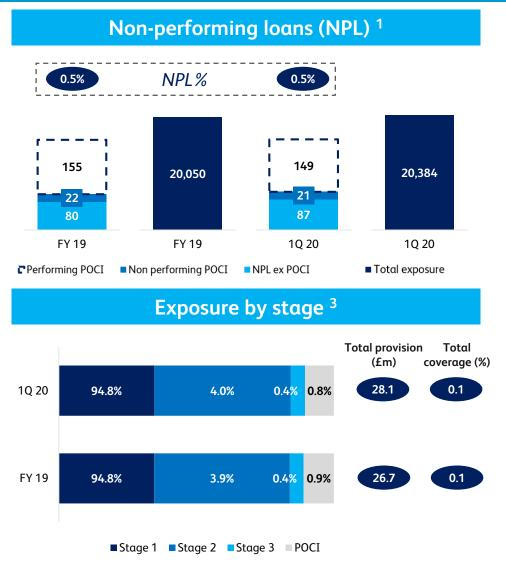


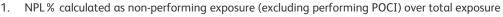
Accounts > 3 month in arrears 2



- 1. LTV's shown are indexed and balance-weighted
- 2. Volume of accounts in arrears over total volume of accounts

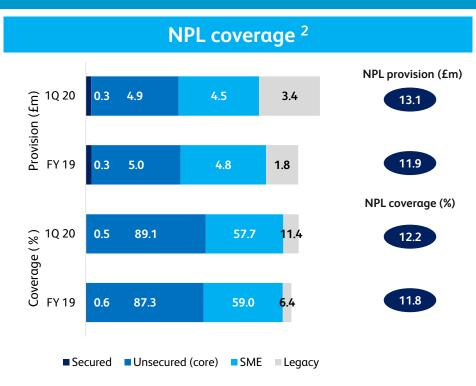
Sustained period of de-risking and prudent lending drives high credit quality business





NPL coverage ratio calculated as NPL provision over NPL balance (all excluding performing POCI)

Includes balances relating to FVTPL

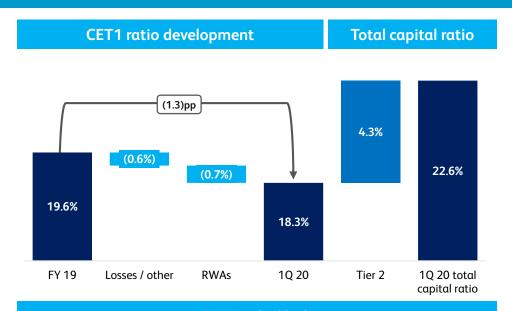


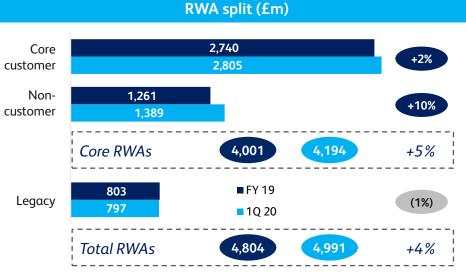
Net impairment charge of £2.9m reflects strong credit quality and a cost of risk of just 2bps

- Scenario modelling drives COVID-19 charge of £0.3m with refreshed base case economics and higher weighting to downside scenarios; further work will be undertaken in Q2
- NPL ratio stable at 0.5 %; NPL coverage increases due to increased provisions
- Future charges anticipated as more reliable information becomes available The **co-operative** bank

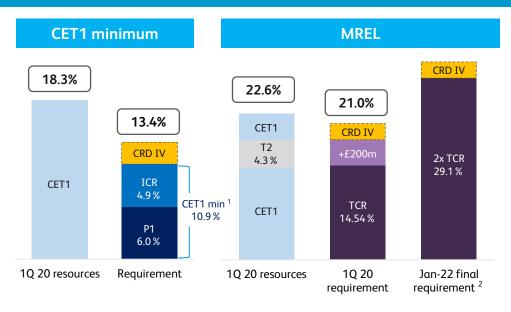
for people with purpose

CET1 ratio reduces in line with expectations





- 1. The Bank is required to meet AT1 requirements with CET1 as no AT1 is in issue
- 2. Assumes no further changes to individual capital requirements
- 3. Calculated as per EBA definition, including Bank of England reserves

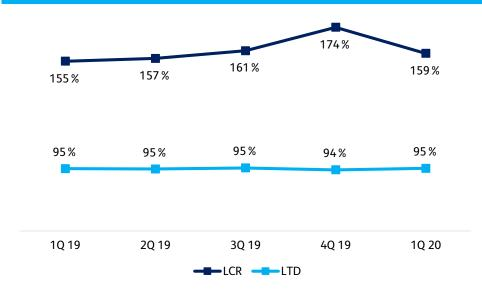


- CET1% reduces 1.3pp in the first quarter, to 18.3%; 7.4% above regulatory minima of 10.9% (excl CRD IV buffers)
- Total capital ratio of 22.6 % against a TCR of 14.54 %
- Increased RWAs primarily driven by 2.6 % increase in the mortgage book and interest rate volatility
- The Bank remains fully prepared to issue MREL-qualifying debt when market conditions support
- The reduction in the countercyclical buffer reduces CRD IV buffer by £50m
- Leverage ratio³ of 3.8% down 0.1% in the quarter; 0.8 % headroom to non-binding requirement
 The co-operative bank

for people with purpose

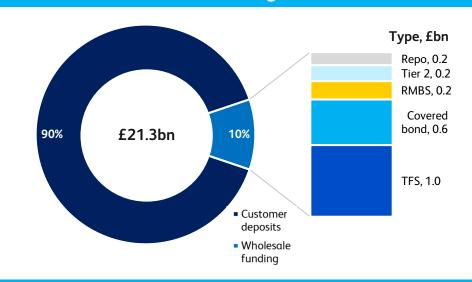
Healthy liquidity and customer funding position

Loan to deposit / liquidity coverage ratios



- LCR normalises at 159% following year-end uplift due to timing of Silk Road 6 issuance; £1.1bn surplus liquidity to minimum 100%
- LTD ratio is stable as net growth in customer assets continues to be funded through net growth in customer deposits and legacy asset attrition
- TFSME initial allowance estimated to be £1.75bn
- Net growth in customer deposits has continued in April despite fallout from COVID-19

Total funding mix



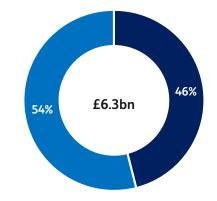
Liquidity profile (£bn)

Gilts

Total

Primary liqudity

Central Bank balances



Gov't & other bank bonds	0.4
Total	2.9
Secondary liquidity	£bn
Non MBS pre-positioned assets	2.8
Mortgage backed securities	0.6
Covered bonds	-

PrimarySecondary

£bn 1.6

0.9

3.4

Facing into future uncertainty from a position of strength



Contact details

Andrew Bester (CEO) and Nick Slape (CFO) will host a video conference to present the first quarter trading update and a Q&A session at 2pm (UK time).

The video conference will be held via BlueJeans video conferencing.

To request access to the call please email <u>investorrelations@co-operativebank.co.uk</u> for the mandatory entry code and PIN.

Participants can join the conference via:

The BlueJeans app; available from your respective app store (video or audio)

Direct from a web browser at https://www.bluejeans.com (video or audio)

Or by calling +44 203 976 1937 (audio only)

Additional materials are available on the Bank's investor portal which can be found at the following address:

www.co-operativebank.co.uk/investorrelations

Investor enquiries:

investorrelations@co-operativebank.co.uk

Gary McDermott, Treasurer and Head of Investor Relations: +44 (0) 161 201 7805

Media enquiries:

Lesley McPherson, Director of Communications: +44 (0) 7725 903270

David Masters, Lansons: +44 (0) 7825 427514

Disclaimer

Caution about Forward Looking Statements

This presentation contains certain forward looking statements with respect to the business, strategy and plans of the Co-operative Bank Holdings Limited and its subsidiaries ("the Group") (including its 2020-2024 Financial Plan, referred to as the "Plan") and its current targets, goals and expectations relating to its future financial condition and performance, developments and/or prospects. In particular, it includes, but is not limited to, targets in this presentation and in the annual report and accounts. Forward looking statements sometimes can be identified by the use of words such as 'may', 'will', 'seek', 'continue', 'aim', 'anticipate', 'target', 'projected', 'expect', 'estimate', 'intend', 'plan', 'goal', 'believe', 'achieve', 'predict', 'should' or in each case, by their negative or other variations or comparable terminology, or by discussion of strategy, plans, objectives, goals, future events or intentions.

Examples of such forward-looking statements include, without limitation, statements regarding the future financial position of the Group and its commitment to the Plan and other statements that are not historical facts, including statements about the Group or its directors' and/or management's beliefs and expectations. Any such forward-looking statements are not a reliable indicator of future performance, as they may involve significant stated or implied assumptions and subjective judgements, which may or may not prove to be correct. There can be no assurance that any of the matters set out in forward-looking statements are attainable, will actually occur, will be realised, or are complete or accurate. Past performance is not necessarily indicative of future results.

Differences between past performance and actual results may be material and adverse.

For these reasons, recipients should not place reliance on, and are cautioned about relying on, forward–looking statements as actual achievements, financial condition, results or performance measures could differ materially from those contained in the forward-looking statement. By their nature, forward looking statements involve known and unknown risks, uncertainties and contingencies because they are based on current plans, estimates, targets, projections, views and assumptions and are subject to inherent risks, uncertainties and other factors both external and internal relating to the Plan, strategy or operations, many of which are beyond the Group's, which may result in it not being able to achieve the current targets, predictions, expectations and other anticipated outcomes expressed or implied by these forward-looking statements. In addition, certain of these disclosures are dependent on choices relying on key model characteristics and assumptions and are subject to various limitations, including assumptions and estimates made by management. No representations or warranties, expressed or implied, are given by or on behalf of the Group as to the achievement or reasonableness of any projections, estimates, forecasts, targets, prospects or returns contained herein.

Accordingly, undue reliance should not be placed on forward-looking statements.

Important factors that could affect the outcome of forward-looking statements

There are a large number of important factors which could adversely affect the operating results and/or the financial condition of the Group, impact its ability to implement the Plan, affect the accuracy of forward-looking statements or cause its business, strategy, plans, targets and/or results to differ materially from the forward-looking statements. These include, without limitation, the risks and uncertainties' section of the 2019 Annual Report. This section includes risks factors such as: ability to respond to a change in its business environment or strategy and successfully deliver all or part of the Plan and desired strategy when planned or targeted; ability to complete the remaining transformation, remediation and change programmes when planned and in line with target costs; whether any deficiencies in appropriate governance and related programme management processes would impact associated cost reductions or income generation plans; the ability to successfully deliver important management actions required to implement the strategy and the Plan; whether base rates will increase as soon as and as much as is forecasted in the Plan or whether competitive pressures reduce the market share achieved or do not enable net interest margins to increase as envisaged in the Plan or that regulatory pressure constrain the anticipated growth in volumes; whether growth in new mortgage origination is significantly less than assumed in the Plan; whether the SVR book will perform as forecasted; whether liquidity and funding can be accessed at an appropriate cost to fund the requisite level of asset origination targeted in the Plan, including the risk that future central bank funding facilities and initiatives may be unavailable dependent on the terms and conditions; changes in the business, such as fee changes result in cash outflows and a lower than expected overall non-interest income; significant changes to existing or new conduct or legal risk provisions during the life of the Plan; whether RWAs are significantly incr

Any forward-looking statements made in this presentation speak only as of the date of this presentation and it should not be assumed that these statements have been or will be revised or updated in the light of new information or future events and circumstances arising after today. The Group expressly disclaims/disclaim any obligation or undertaking to provide or release publicly any updates or revisions to any forward-looking statements contained in this presentation as a result of new information or to reflect any change in the expectations with regard thereto or any change in events, conditions or circumstances on which any such statement is based, except as required under applicable law or regulation.

Important Notice

The information, statements and opinions in this presentation do not constitute or form part of, and should not be construed as, any offer or invitation to sell or issue, or any solicitation of any offer or recommendation or advice to purchase or subscribe for any shares or any other securities nor shall it (or any part of it) or the fact of its distribution, form the basis of, or be relied on in connection with, any contract or commitment therefore. In particular, this presentation does not constitute an offer for sale of, or solicitation to purchase or subscribe for, any securities in the United States. Furthermore, the information in this presentation is being provided to you solely for your information and may not be reproduced, retransmitted or further distributed to any other person or published (including any distribution or publication in the United States), in whole or in part, for any purpose. No representation or warranty, express or implied, is or will be made and no responsibility, liability or obligation (whether in tort, contract or otherwise) is or will be accepted by any member of the Group or by any of their respective directors, officers, employees, agents or advisers (each an "Identified Person") as to or in relation to the fairness, accuracy, completeness or subscribe for any entries of the information made available or any errors contained therein or omissions therefrom, and any such liability is expressly disclaimed, provided that this disclaimer will not exclude any liability for, or remedy in respect of fraud or fraudulent misrepresentation.

No Identified Person undertakes, or is under any obligation, to provide the recipient with access to any additional information, to update, revise or supplement this presentation or any additional information or to remedy any inaccuracies in or omissions from this presentation.